The Immune System: the ultimate fractionated cyber-physical system

Carolyn Talcott

In this little vision paper we analyze the human immune system from a computer science point of view with the aim of understanding the architecture and features that allow robust, effective behavior to emerge from local sensing and actions. We then recall the notion of fractionated cyber-physical systems, and compare and contrast this to the immune system. We conclude with some challenges.

Prelude

It is an honor and a pleasure to be part of the Festschrift for Dave. I have known Dave for quite a long time, probably going back to the Atlantique US-European project that I co-organized with Neil Jones. Dave brings a special humor to discussions (and celebrations) along with deep and key insights. Over the years we have shared interests in programming issues: languages, semantics, transformation and specialization, analysis I always look forward to chatting when our paths cross, which fortunately is reasonably often.

This is my second opportunity to give a talk honoring Dave. The first was in 1998 when I gave a talk on actors at a luncheon honoring Dave at KSU. Going beyond actors and continuing in the spirit of tackling messy problems, and encouraging my colleagues to think about the emerging challenges, here I consider the notion of fractionated cyber-physical systems, analyzing the human immune system to see what can we learn from this amazing system for design and understanding of a next generation of cyber-physical systems. I envision that study of the immune systems as a cyber-physical system will give rise to new programming abstractions and interesting challenges for program abstraction needed to analyze actual systems.

I hope that the reader, and Dave in particular, is entertained by the analysis of the immune system as well as finding food for thought, challenges and maybe new insights.

1 Introduction

Computer enabled systems are becoming both ubiquitous and increasingly complex, moving from isolated embedded control systems to open interactive systems with essential integration of the cyber and the physical, hence the term "cyber-physical" system. Such systems are formed from distributed components of diverse capabilities that interact with an unpredictable environment. One example is modern cars. They are not only concerned with controlling operation of engine, brakes, locks, and such, but also with helping the driver be aware of surroundings (other vehicles, people, obstacles), entertainment, and with monitoring system function and tracking-maintenance. Other examples include unmanned vehicles, smart buildings, assisted living, medical devices, manufacturing (including 3-d printing), and emergency response assistance. In addition, there is an explosion of small apps running on mobile devices. We can envision a future in which these apps combine and collaborate to provide powerful new functionality not only in the realm of entertainment and social networking, but also harnessing the underlying communication and people power for new kinds of cyber crowd sourcing tasks. How do we design, build, and understand such systems? The actor model [3, 1, 2] was an important step in computational models for open distributed systems. The key ideas included independent computational agents, with secure reliable point-to-point communication, and a causal ordering on events based on physics—something can only be received after is sent. The actor communication model is both a strength and weakness. It provides a level of abstraction that enables formal analysis of system behavior. However this level of abstraction hides details that are important for designing systems that must be resource aware and function in unreliable, unpredictable environments, and in which space and time matter. New models of computation and interaction are needed.

The human immune system [8, 7] is a fascinating example of a complex, robust, adaptive system. It has been studied from an artificial intelligence perspective, and from the intrusion detection network security perspective. In this paper we analyze the immune system from a broad computer science perspective to identify building blocks, mechanisms, and features that are key to the successful operation and indicate analogs to diverse computer science concepts (section 2). We abstract from the analysis to outline an architecture and design principles for immune-like CPS (section 3). We then recall the notion of fractionated cyberphysical system introduced in [10] (section 4), and compare and contrast the NCPS framework with the Immune System (section 5). We conclude with some future directions and challenges to enable deeper understanding of these systems (section 6).

2 The Immune System as a CPS

The human immune system consists of billions of cells distributed throughout the host body. Each cell operates autonomously based on local information sensed from its environment and communication with its neighbors. The job is to identify, contain and eliminate invaders (aka pathogens) without damaging the host. This requires the coordination and controlled action of cells with different capabilities. The fact that normally, the desired behavior emerges is completely amazing. We expect that there are new design principles and notions of control theory that can be inferred by studying this system from a computational point of view. The following is base on two classic immunology texts: a gentle introduction [8], and a standard graduate immunology text [7].

We begin with a little scenario (Figure 1 from [7] Chapter 10 Figure 2) showing the immune system in action.

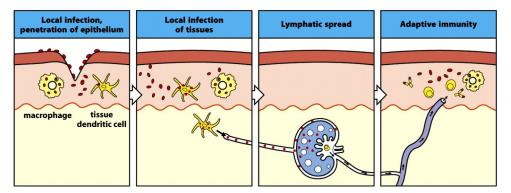


Figure 1: The immune system in action

The players in act I (the leftmost two panels of Figure 1) are *macrophages* and *dendritic* cells, and of course the pathogens (red dots). These cells are members of the *Innate Immune System*, the first line

of defense. Macrophages (Greek: big eaters, from makros "large" + phagein "eat") are generally in charge of garbage collection/recycling. When they encounter a pathogen their job is two fold, to engulf and eventually destroy the pathogen and to send signals indicating the presence of pathogens in order to alert near by cells and to attract help. Dendritic cells get their name from their from their tree like branched shape (dendron is greek for tree). A dendritic cell continually samples its surroundings. When it recognizes a pathogen, information about the pathogen and other environment factors is summarized and presented on its surface and the cell travels through the lymph system to carry the word (second panel of Figure 1).

There are many more types and subtypes of immune system cells. A key player in the innate immune system not shown in the scenario is the *neutrophil*. Neutrophils patrol in the blood stream and migrate to infection sites. Their job is clearance of extracellular pathogens (cytotoxic T cells, see below, take care of intracellular pathogens). A neutrophil is activated in response to detecting common components on the surface of pathogens together with a signal for help. Once active, a neutrophil migrates quickly to the site of infection (within minutes as opposed to response time of days for the adaptive immune system). A neutrophil can engulf pathogens tagged by antibodies, bringing them into a microbicidal environment. It can also emit granules that that dissolve and release antimicrobial toxins. Finally, a neutrophil can extrude webs that trap and kill microbes. Another important player in the innate immune system is the natural killer cell (NK cell). An NK cell becomes active when it detects presence of pathogens. Its job is to kill damaged/defective cells (for example, cells harboring replicating pathogens, or behaving aberrantly) either by injecting toxins or by sending a signal that causes the target cell to commit suicide. It uses a two signal process to decide whether or not to kill. A kill signal is activated by detecting abnormal patterns on the target cells surface, indicators of some damage. A don't-kill signal is activated by detecting a healthy status display on the target cell (MHC I, see below). Clearly a potentially dangerous weapon.

In act II (the two rightmost panels of Figure 1) members of the *Adaptive Immune System*, including *T cells* and *B cells*, join the battle. Instead of recognizing general classes of pathogen, T and B cells recognize signatures of specific pathogens. In particular, for each possible pathogen signature there are T and B cells around that recognize this signature. However they don't respond without additional authorization. A dendritic cell presenting a pathogen signature meets with T cells in a lymph node. As illustrated in Figure 2, a T cell with receptor that recognizes the signature pattern presented by the dendritic cell will initiate activity if it receives an additional authorizing signal from the dendritic cell (via a co-receptor). In particular, the T cell receptor (blue plug) matches the pathogen signature (yellow plug), and is authenticated by matching the CD28 co-receptor pattern (light blue plug) to a surface CD80 or CD86 (green plug).

As shown in Figure 3, a B cell first recognizes the whole pathogen (red shape binding to the yellow Y shaped receptor), degrades it and presents the resulting signature in a manner similar to the dendritic cell (yellow plug pointing to the right). It is not yet fully active. One way to become active is to meet an active T cell that recognizes the presented pathogen signature. After authenticating (matching of yellow beaded co-receptor to the blue pattern), the T cell will send a signal to activate the B cell. Now the active T and B cells can go to work. Active T and B cells send further specific signals to communicate status to other cells. They also create copies of themselves, specialized to recognize the same signature, revving up the defense. B cells mainly circulate in the blood stream (plasma B cells) and generate *antibodies* (the Y shaped icons in the lower panel of Figure 3). Antibodies generated by an active B cell recognize the the same full pathogen pattern as the parent cell. They circulate and attach themselves to pathogens that they recognize, thus preventing pathogenic effects and making the pathogen attractive to destructors.

There are two main types of T cells: called helper and effector. Helper T cells, in addition to

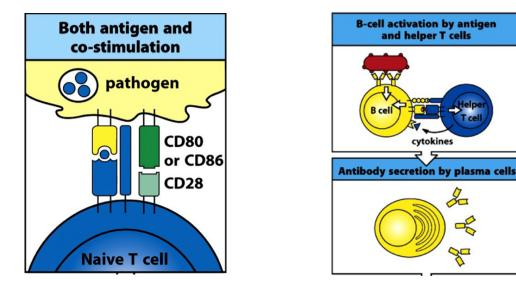
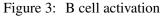


Figure 2: T cell activation



La

activating B cells, emit signals that control the activity of other types of cells. The job of effector T cells, also known as cytotoxic T cells (CTCs), is to kill cells that have been damaged somehow, for example cells that have been infected by pathogens that are replicating inside. (Cancer cells can also be attacked by CTCs).

While infection remains, the T and B cells are stimulated to continue activity. When the infection is cleared the active cells loose activity and die. Some activated B and T cells will stay on the sidelines, becoming memory cells. These cells can be reactivated quickly if there is a later infection. (This is basically how vaccination works and why you are unlikely to get measles or mumps twice.)

How are pathogen signatures presented? Some immune cells want to know about pathogens in the cellular environment while others want to know about pathogens living and replicating inside a host cell. How can this be done? The answer is MHC (major histocompatibility complex) classes. MHCs are protein complexes used by cells to display protein fragments (such as pathogen signatures) on their surface. MHC class I (MHC-I) presents fragments resulting from digesting material inside the cell. CTLs, looking for internal infection scan MHC-Is. MHC class II (MHC-II) presents protein fragments digested from the environment. Presentation by MCH-IIs initiate activation of T cells, and helper T Cells look for MHC-II presentations by B cells to complete B cell activation.

How do CTCs do their job? An active CTC must migrate to the site of damaged cells and determine which cells are damaged. Every cell makes a summary of its internal state (a selection of digested peptides) which is carried to the surface by the MHC-I mechanism discussed above. If the cell is infected, the degraded pathogen's signature will be presented on the surface of the cell. A CTC specialized for this pathogen will recognize the infected cell. It can kill the cell either by perforating the cell surface and injecting proteins that will generate a suicide signal (apoptosis). The CTC can also send the suicide signal directly via a surface receptor on the target cell that recognizes a protein on the surface of the CTC. The use of MHC-I presentation focuses CTC capability (expensive) on infected cells (groups of viruses) while antibodies (which are plentiful and cheap) can take care of single free viruses.

How do T and B cells gain specificity? There is a unique T or B cell receptor and antibody type for each organic compound. Each mature T and B Cell (and its progeny) produces exactly one type and (almost) every type is produced by some T or B cell in the system. How can this be? There are not enough genes. The trick is that the DNA of immature B and T cells is specialized in the process of maturation. Initially the DNA has multiple instances of several modules. These modules combined in a series of clip/rejoin operations resulting in one of the many possible combinations. In general each maturing cell picks a new combination.

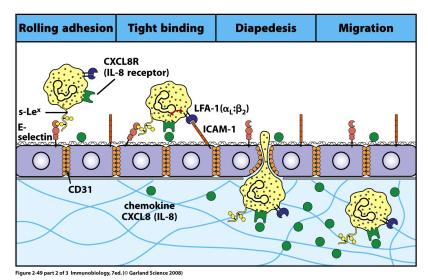


Figure 4: Exit (from [7] Chapter 2 Figure 49)

How do traveling immune system cells know where to go? Cells at an infection site emit signals (cytokines and chemokines) that tell the blood vessels to setup an exit point. The vessels become more permeable and they expose proteins that act as signs and hooks. A cell looking for an infection site exposes proteins that recognize the signs and bind to the hooks, bringing them to a halt. Then they slip through the vessel wall, attracted by the infection signals. (See figure 4)

What can go wrong? Many things can go wrong. Mostly resulting in collateral damage to the host system (referred to as self). Here are two classes. Among the many combinations of modules to form T or B cell receptors are those that recognize patterns on the surface of the host/self cells. Activating such cells would result in attack of self. Not good. In addition, some combinations result in non-functional proteins (they can not recognize their target patterns), leading to useless cells. Thus maturing T cells undergo *tolerance* tests to ensure they do not recognize self and *competence* tests to ensure that the resulting protein is functional.

There are several types of cells in the innate immune system whose job is to kill damaged cells or pathogens. This often involves emitting non-discriminant toxins. Neutrophils are an example. If they get out of control they can cause substantial damage to self. The short life of neutrophils is one form of control. An active neutrophil can only do limited damage in its short life, if it fails to find pathogens to attack. If neutrophil eats a pathogen and fails to kill it, the neutrophil becomes an incubator and the short life limits the time that pathogens can grow and replicate inside.

Importance of signaling! Signaling is a crucial aspect of how the immune system cells coordinate and achieve a balance that allows clearance of intruders with minimal collateral damage. Cells communicate either by presenting information on their surface (such as the MHC presentation mechanism, or co-receptors and matching ligands needed for activation of T and B cells) or by secreting cytokines

(Greek cyto-, cell; and -kinos, movement) and chemokines (small chemotactic cytokines with the ability to induce directed chemotaxis in nearby responsive cells). Each cytokine has a matching cell-surface receptor. Signal reception leads to cascades of intracellular signaling that may alter a cell's behavior, for example, causing more/different cytokines to be secreted, receptors for different signals to be exposed, repression of production of signals and receptors, increase/decreased rate of proliferation, or even cell death.

One thing that makes the signaling process tricky is the feedback loops. When a natural killer (NK) cell sees Lps, a conserved pathogen surface molecule, it becomes active and secretes Ifng (interferon gamma). When a macrophage that has also seen Lps receives the Ifng signal it secretes the Tnfa (tumor necrosis factor alpha) signal. When the macrophage sees the Tnfa signal it secretes IL12 (interleukin 12). When a NK cell receives both Tnfa and IL12 it responds by secreting more Ifng and also secreting IL2 (interleukin 2), a signal to proliferate. It can also now receive the IL2 and starts proliferating, making more NK cells to produce Ifng and IL2! Another example is the signaling between macrophages (Mph) and helper T cells (T0) which can choose to be Th1 or Th2 cells, each with distinct signaling profiles.

We conclude this section with hints as to how formal models that capture the biologists intuitions and diagrams can help to understand how the immune system works. First, a little scenario á la Bob and Alice security protocols to illustrate the interactions, including positive and negative feedback. $A \rightarrow B$: C says that A sends a message C (for example a cytokine) that is intended for (can be received by) B.

- Mph \rightarrow T0: IL12 (become Th1)
- Th1 \rightarrow Mph: Ifng (keep signaling)
- Th1 \rightarrow Th1: IL2 (proliferate)
- Th2 \rightarrow Th2: IL4 (proliferate)
- Th1 \rightarrow Th2: Ifng (don't proliferate)
- Th2 \rightarrow Th1: IL10 (don't proliferate)
- Th2 \rightarrow Mph: IL4 (don't make IL12)

In summary, we have

- IL2 causes proliferation, up-regulation of the IL2 receptor and production of more IL2
- Ifng causes production of Tnfa and IL12 which in turn causes more Ifng
- Ifng suppresses production of IL10 and IL4 (by suppressing Th2 activity)
- IL10 suppresses Ifng (by suppressing Th1 activity)
- IL4 decreases IL12 production by Macrophage, leading to fewer T0 cells becoming T1 cells.

Activation/inhibition relations such the above scenario can be modeled using boolean networks and analyzed for possible steady state properties (qualitative features such as attractors, positive/negative feedback loops).

Next, sample rules from a rewriting logic model of the immune system implemented in the Maude language [4]. These rules contain more detail than the Alice and Bob style interaction sequence relations, but still omit many low level details. The system state is represented as a multiset of cell objects of the form

{loc | celltype - pmods smods xmods}

The symbol loc stands for the location, for example peripheral tissue (PTS) or lymph node (LN). The symbol celltype names the type of cell: macrophage (Mph), dendritic cell (DC), Helper T Cell (TC4, TH1), or pathogen Path. The three modification attributes pmods, smods, and xmods represent different aspects of a cells state. pmods are phenotypic description such as resting, naive, active, ..., smods are proteins being secreted, prefixing the protein name with an s. xmods are proteins expressed on the cells surface, prefixing the protein name with an x, including receptors, co-receptors, and various probes/hooks. A rule has the form

```
label:
   state-before
   =>
   state-after .
```

In the rules a cell state also includes a variable such as macmods or dcmods to match any modifiers of a concrete cell object that are not relevant for the rule.

The rule 014 shows a resting macrophage [Mac - macmods resting] in the peripheral tissue (PTS) encountering Lps coated pathogens Path. The macrophage engulfs the pathogen and presents the result (xMhcI*,xMhcII*). It also now secretes Tnfa (sTnf)

```
rl[014.Mac.exposed.to.Path]:
  {PTS | pts Path [Mac - macmods resting] }
  =>
  {PTS | pts Path [Mac - macmods presenting sTnf xMhcI* xMhcII* xB7] }.
```

A dendritic cell also observes the pathogens, digests the pathogen and travels to a lymph node (rules omitted). Here it meets a naive T cell (TC4) that recognizes the presented pathogen signature (rule 008). The DC secretes IL12 causing the T cell to differentiate into a helper T cell of type 1 (TH1). The TH1 cell up regulates its IL2 receptor xIL2Ra.hi and also secretes IL2 and Ifng. The IL2 will induce replication.

The TH1 cell further matures to become effective and travels to the infection site (rules omitted). Here the TH1 cell meets a macrophage that has engulfed the same pathogen and is presenting. The two cells recognize each other via the Cd40-Cd40L receptor ligand match.

```
rl[018.TH1.Mac.effects]:
  {PTS | pts ([TH1 - th1mods effective] :
        [Mac - macmods presenting xMhcII*]) }
 =>
  {PTS | pts ([TH1 - th1mods effective xCd40L sIfng] :
        [Mac - macmods active xMhcII* xCd40 xTnfRs]) }.
```

The Ifng secreted by TH1 cell increases the antimicrobial effectiveness of the macrophage, enabling it to kill the pathogen inside. The TH1 cell stops secreting Ifng, and the macrophage returns to a resting state.

```
rl[019.Mac.act.by.TH1]:
   {PTS | pts ([TH1 - th1mods effective xCd40L sIfng] :
        [Mac - macmods active sTnf xMhcI* xMhcII* xCd40 xTnfRs]) }
```

```
{Sig | sig }
=>
{PTS | pts [TH1 - th1mods effective] [Mac - macmods resting] }
{Sig | sig INTERNAL-PATH-DEAD }.
```

Models such as the rewriting logic model of the immune systems provide a way of organizing the available information at a meaningful level of detail. They can be executed, and the execution space can be searched for different possible scenarios. Model-checking can be used to find executions that lead to states/phenotypes of interest [11, 6]. Rewriting models serve as a starting point for understanding how the control mechanisms work. They can be abstracted to boolean networks for abstract dynamical systems analysis. Quantitative information such as rates, concentrations, or probabilities of interactions can be added to allow simulations and different forms of statistical or probabilistic analysis.

3 Features and Principles of the Immune System

The job of the immune system is to disable and/or destroy invaders/pathogens. As indicated in section 2, it is a very complex system, which generally works quite well. What are the building blocks and design principles that could explain this? Here we make a small start at answering that question.

3.1 Features

A two level architecture organizes the players according to specificity of detection and cost/risk of action. The Innate Immune System (IIS) level consists of the players with a general notion of target. It includes border guards (such as macrophages and dendritic cells found near the surfaces) and troops on patrol (such as neutrophils in the blood stream). These players provide early defense and alert the other players, seeking out those with the right specificity. The Adaptive Immune System (AIS) level consists of the players with highly specific recognition and actions. They can be highly aggressive and safety mechanisms are needed to prevent collateral damage. Control signals (battle alert system) are used to initiate, stimulate, and turn off activity.

On the cyber side, all the cells have the same "program" (DNA). They evolve to play distinct roles (called differentiation) according to location and environmental cues. Some specialize their behavior further by choosing a particular pattern (pathogen signature) to respond to. This leads to a diversity of possible behaviors and being prepared for all possible pathogen signatures.

On the physical side location is important. Cells can only communicate when they are co-located, and they must move to an infection site to act on pathogens. Information propagates locally by signaling molecules (such as cytokines and chemokines) similar to wireless broadcast. Long range propagation relies on mobility of couriers. Cells are also resource limited. Creation of new cells uses resources generated by metabolism and recycling and requires energy sources.

Self evaluation, monitoring and maintenance. All cells provide a summary of their internal state using MHC-I presentation. Other cells, for example CTC cells, can scan the summary to determine the cells health status. The immune system vets maturing T Cells to make sure they are safe and functional.

All cells have a finite lifetime, dead cells are recycled, and new cells are continuously being produced. Cells die naturally, commit suicide, or are killed for any of several reasons: they are no longer needed, timing out stale information, or they are worn out, damaged or defective. New cells are produced in fresh undifferentiated form to ensure a continuing supply of diverse behaviors. New cells are also produced by replication to increase the supply of a specific behavior (active T or B cells).

Pattern matching and binding is a key mechanism of interaction and action. Patterns are built from the basic building blocks of proteins, amino acids, and modifications thereof by complex combinations of sugar moieties. Matching can be very specific and may depend not only on the molecular formula, but also the 3 dimensional arrangement in space (folding). There are patterns that characterize broad classes of pathogens (conserved patterns), and patterns that correspond to very specific pathogen strains (we have called these signatures). These patterns are used to recognize a pathogen in order to take further action—eating, coating with antibodies, pouring toxins on or into them. Receptors use pattern matching to recognize ligands and initiate signaling processes. Other patterns are used for navigation. Cells circulate, patrolling or moving from birth place to job site. Pattern matching identifies suitable exit locations depending on the cell type and state (which is characterized by patterns on its surface) and patterns exposed by vessel walls.

Pattern matching is the foundation for security and safety mechanisms. The receptor patterns a cell exposes on its surface determine the messages/signals it can receive. What a cell exposes depends on its type and state. Signals received are generally translated into internal signals that eventually lead to a choice of actions/behaviors. This very specific pattern matching plays a role similar to crypto primitives in providing aspects of security, including authentication, and access control/need to know.

Although the lack of cryptography may make the security model seem weak, within the context that it is intended to work, it is quite strong. An attacker would need to forge patterns involved in bio-security mechanisms. These patterns are inherent in the nature of the entities involved and serve a role similar to finger or voice prints. It works because forgery is unlikely, although occasionally achieved for some patterns by rapidly adapting mutating entities such as viruses. Of course biologists can and do forge such patterns as they carry out experiments to study cellular function and design microbicides. But that is not part of the attack model of the immune system.

Combined with the MHC mechanism pattern matching also provides provenance. The presenter and receiver must authenticate—by additional matching of MHC type to receiver surface proteins and possibly confirming the MHC is native to the individual host (a source of transplant rejection). MHC-I presentation guarantees the presented peptide comes from inside cell while MHC-II presentation guarantees it was found in the surroundings. Of course some cells may present both cases (an infected macrophage for example).

Competence and tolerance tests reject patterns that would lead to undesirable behavior. The T cell activation mechanism involves three pattern matches: The T cell must recognize the presented signature pattern, the presenter, and the presentation mechanism. B cells activation has 2 phases. The B cell must first recognize its pathogen, then it must connect with a T cell that has seen the same pathogen that is exposing the necessary authentication pattern.

3.2 Principles

Diversity. There should be sufficient diversity to meet all needs. Maturing T and B cells generate receptor combinations to match any possible pathogen signature. The should be multiply means to achieve a goal. the innate and adaptive immune systems provide alternate approaches to clearing infections. Internal signals can generally propagate by multiple pathways.

Principle of clonal selection. Only cells that are known to combat a current threat proliferate.

Specificity of recognition and action. There should be both general and specific pattern recognizers and actions. Conserved patterns that are essential to survival of pathogen make it difficult for a

pathogen to escape detection. Patterns specific to pathogen strain allow more effective countermeasures. Acting on conserved elements makes it difficult for pathogens to escape destruction. However this may also damage the host. Specific targeted action is more expensive, subject to delay, but more effective and with less collateral damage.

- **Safeguards.** *Multi-ary control* is characteristic of immune system decisions: entities often must combine different signals from different sources before acting. One example is neutrophils that need a signal reporting damage and a signal reporting invasion before becoming active. This means that they don't respond to the tissue damage of antiseptic surgery, or to the non-damaging bacteria that live in the gut. The two stage activation of B cells is another example. There should be *confidence* in the meaning of a signal, before acting. An example is the requirement of a co-receptor signal for activating a T cell. MHC displays allows different cells to act on detection of a pathogen signature depending on the provenance. Naive T and B cells have high activation thresholds, there must be a sufficient threat to take action. Activity can be sustained and/or resumed at lower signal strength.
- **Fault tolerance.** Faults are expected. There is continual checking and fitness tests as immune system cells mature, in order to detect potential harmful behavior (for example, programmed to attack self, or weak pattern recognition). Surviving rogue cells are prevented from action by the improbability of seeing the right combination of signals. Cells under control of an attacker (replicating pathogen inside) are detected and destroyed by patrolling killer cells.
- **Mobility.** Because location matters, some cells travel to carry a signal, some cells travel on patrol, some travel to sites where there actions are needed. Navigation uses potential functions and patterns to match need to capability.

4 Fractionated Cyber-physical Systems

A *fractionated cyber-physical system* (FCPS) [10] is characterized by many small individual cyberphysical entities (CPEs) cooperating and/or competing to achieve some goal. Imagine replacing a huge satellite by many small independent units (cube-sats). They are inexpensive to deploy, it is easy to add new functionality or replace a broken one. The collection of units is agile and can form complex functional units as needed. Other examples include micro manufacturing, systems of smart buoys, emergency response entities. Adding humans in the mix we get new kinds of crowd sourcing and pervasive games.

A CPE can communicate directly with connected peers and information propagates as connections are available. Each CPE has specific capabilities (sensing, motion, algorithms, computing power, ...). CPEs are often quite simple and are likely to be quite resource limited. A CPE needs to be situation aware, and should function somewhat autonomously, making decisions on actions based on local information. It should function safely even in absence of communication. Of course a system is likely to function better with good communication and corresponding improved knowledge of non-local state. The objective is to achieve adaptive, robust functionality using diversity, redundancy and probabilistic behavior. With many small entities no specific individual is critical. Entities can come and go without disrupting the system, as long as the needed functionality is sufficiently represented. In fact, this allows defective, worn out, or out-of-date entities to be replaced by fresh, improved versions.

Achieving the vision of FCPS means developing new ways of thinking about how such systems are designed and built. How are the individual entities specified so that we can understand and predict their interactions and combined behavior? How do we design entities that have the robustness, situation awareness needed to carryout useful functions? What are meaningful specifications of system goals,

given the distributed nature, lack of global state, and inherent uncertainty? Rather than thinking of correctness, we need to consider measures of satisfaction or goodness, how they can be achieved and how they combine.

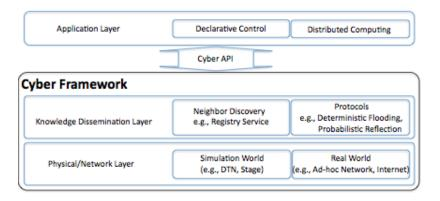


Figure 5: Architecture of an NCPS framework

As a step towards the FCPS vision we have developed a framework for simulating, emulating, and deploying networked cyber-physical systems (NCPS) [9] (available at http://ncps.csl.sri.com). A key feature of our NCPS framework is communication by opportunistic knowledge exchange rather than traditional point-to-point message passing or multicast. Each CPE can post and receive knowledge items. Knowledge can come from local sensor readings, peer entities, or user input. Knowledge can include not only state information (facts), but also goals that drive actions. Some goals correspond to commands that effect the physical state or external environment, such as turning dials, moving, or lifting. The combined knowledge of a NCPS constitutes a distributed knowledge base. Knowledge can be exchanged between CPEs when ever communication is possible. Under ideal conditions, all CPEs in a system will have the same knowledge, however in general each CPE has a local partial view consistent with a virtual global snapshot. A knowledge item can be given a time to live, after which it is purged from local knowledge bases and no longer propagated. This avoids cluttering the network with stale information. There is also a replacement partial order on knowledge, allowing one knowledge item to replace another in the knowledge base. For example, a later measurement of position or temperature could replace an earlier one so that the knowledge base represents the current observable state. Or, a more important goal could replace one that is less important to focus resource use. CPEs are free to internalize knowledge, for example to keep a history, draw inferences and take action based on what they know locally.

An important consequence of knowledge based communication is that individual identity no longer matters, and the number of communicating entities need not be fixed or bounded (other than by physics). A key property for the knowledge partial ordering is eventual consistency. In the case of a program that allows some non-deterministic choices, but where it is important that members of a group all make the same choice, the knowledge mechanism needs to provide a unique conflict resolution that can be computed locally so that eventually the local knowledge base is sufficient to detect and resolve the conflict.

Figure 5 shows the architecture of a node in our NCPS framework. It provides a cyber API connecting the cyber part to the knowledge manager and the physical part, which can be simulated, emulated or real. A system is a collection of nodes that share the language in which the knowledge is expressed. Multiple applications may run concurrently on one node, providing flexibility and modularity. They can communicate via an internal event system, as well as via the knowledge base. The knowledge manager is in charge of maintaining the local knowledge base, receiving knowledge from apps and local sensors,

executing commands, notifying apps of new knowledge, and exchanging knowledge items with other nodes. The knowledge manager implements the time to live and replacement ordering mechanisms. Two policies for what knowledge to exchange when are provided by the framework, and system designers are free to add new policies. A challenging problem is to develop models of systems, their goals and environment to guide the choice of policy that provides sufficient propagation of knowledge without misuse of resources.

We are exploring several formalisms for specifying/programming the behavior of CPEs including a distributed logic [5], a distributed work flow, and stochastic Petri Nets. Common themes are notions of goal and degree of satisfaction, and behavior that aims to improve the degree of satisfaction, using a utility function or similar mechanism. In these formalisms each CPE has the same program, but may have different behavior and actions depending on its local state and capabilities. This simplifies programming, by managing a group of CPEs as a flexible unit. The framework repository includes case studies exploring different aspects of design and controlling CPEs, including various distributed mutex-like examples, sensor robots, a distributed surveillance system, a drone system, and examples of distributed optimization algorithms.

As an example, consider a self-organizing network of mobile robots deployed in a building, e.g., for situational awareness during an emergency. The robots use a common theory in the distributed logic that specifies a language (constants, functions, and predicates) and local inference rules based on Horn clause logic. A robot's local knowledge (state) consists of a set of facts and a set of goals. Facts are formulas derived by logical inference or by *observation* of the environment. Goals are formulas expressing what the system should achieve and drive the inference process. Goals can arrive from the environment at any time. They can also be generated as subgoals during local inference. The communication infrastructure is such that robots can exchange knowledge (i.e., facts and goals) opportunistically if they reside in the same or adjacent rooms. The primary goal is delivery of images to a specific node. The horn clause rules describe how images are derived from snapshots taken in an area where noise or motion is detected. Some robots have camera devices and can move to a target area and take pictures. The raw image may be directly sent to other nodes, or it can be preprocessed, and then communicated to other nodes. Primitive goals such as *TakeSnapshot*(..., *area, image*) correspond to commands that result in facts such as *Snapshot*(*T, area, image*).

The knowledge partial ordering includes removal of stale facts such as

$$O1: Position(t_P, r, ...) \prec Position(t'_P, r, ...) \text{ if } t_P < t'_P$$

where t_P, t'_P are time stamps, and r is a robot identifier. A new interest goal overrides ongoing tasks. Pending subtasks are remove using the replacement relation

$$O2: X(t_I, \ldots) \prec Interest(t'_I, \ldots) \text{ if } t_I < t'_I.$$

where t_I, t'_I are time stamps also used as "session" identifiers and X stands for any of the subgoals generated for the earlier session.

In [5] we show that the distributed logic inference/execution system satisfies *Monotonicity*, *Soundness* and *Completeness* properties, as well as defining conditions under which *Termination* and *Confluence* hold. These are analogs of properties of traditional inference and computation systems and are important for ensuring desired properties of specific cyber-physical systems.

5 Immune system versus fractionated cyber-physical systems

We first consider the two systems from a requirements point of view. Then, from another perspective we compare and contrast features and principles of the immune system (IS) and systems based on our framework for networked cyber-physical systems (NCPS).

Is the immune system a fractionated CPS? In some sense the immune system is the ultimate fractionated cyber-physical system. The CPEs are cells that seamlessly combine cyber, for example programmed decision making, with physical, for example motion, replication, and sensing/affecting the environment via receptors and secretion. Proteins play key roles in all aspects. There are billions of cells that sense and affect their environment. They continually disappear (die and are degraded and recycled—a form of garbage collection) and are replenished providing the system with a continual supply of fresh, functioning cells. Cells function with limited resources and act on local information. Random specialization of T and B cells provides huge diversity.

Does the NCPS framework provide/support immune system features? As discussed in section 3 key features of the immune system are: the two-level architecture, self-evaluation and monitoring, pattern matching foundation for interaction and for safety/security mechanisms. The two-level architectures is very much in the spirit of FCPS, in that a system may include CPEs of different capabilities, response time, effectiveness such as elements of the innate and adaptive immune system. Self monitoring can be provided by adding a monitor application to the collection of applications running on a node, with out changing other applications. The monitor can use the shared knowledge and events to evaluate system state. The effectiveness of the monitor depends on the design of the knowledge system, the ability to sense and intervene provided by the physical system, and interruptibility of other applications. Event based execution facilitates the latter. These both are interesting design patterns that could be formalized in the NCPS framework.

Communication, safety, and security in the immune system is founded on pattern matching. Some patterns are essentially unforgeable, similar to physical finger prints or signatures. The use of largely unforgeable patterns for authentication, access control, and provenance in another intriguing topic for future research. For a given class of applications, can we find a pattern algebra/system that provides the right security primitives? How can they realized, perhaps by a combination of cyber and physical elements? What are potential attack models and how do we prevent attacks or mitigate the result? Can we make attacks too expensive to be attractive? This could be a new approach to securing pervasive and adaptive NCPS.

IS principles for NCPS. We listed a number of principles that the immune system has evolved to obey. Are these realized/realizable in FCPS?

Diversity happens at muliple levels. Random choice of antibody/receptor construction in the immune system provides huge diversity in the invader patterns that can be matched. Random choice of parameters or branches in a workflow provides diversity in in the NCPS framework. Interestingly a cell makes the choice in advance and each choice is represented concurrently in the system, while a CPE makes the choice dynamically, requiring fewer CPEs to cover all bases. The immune system provides multiple mechanisms for activating response and for clearing invaders and damages cells. *Multiple levels of specificity* is another form of diversity. These are reflected in the FCPS philosophy of multiple capabilities,

and redundancies to enable different solutions to a goal. The immune system can serve as a first model for designing such systems.

Clonal selection is the principle that selects only the T and B cells with receptors recognizing an invader for replication. This could be realized as a form of program specialization and replication (across multiple cores) in response to an urgent need—in response to an attack or other emergency, or an unusual computation load.

Safeguards include multi-ary control and thresholds for action. The use of utility functions and the notion of degree of satisfaction used to program CPEs can be compared to the fact that some cells, such as T cells, require the signal intensity reach a certain threshold before they become active. *Fault tolerance* is achieve by monitoring, fitness tests, and designs that ensure that one fault not enough to succeed, for example a rogue CTC cell recognizing self is unlikely to simultaneously see the additional patterns required for it to take action. Monitoring and self-checking were discussed above. Cross checks and multi-key access/actions are interesting patterns to be included in an FCPS library.

Mobility is controlled using potential gradients and patterns as signposts. The use of objective/utility functions to improve goal satisfaction by a CPE can be compared to the use of biomolecules, such as chemokines, that generate a chemical potential gradient to attract certain types of cell. Current experimental setups for robot testing use external cameras, or RFID tags in the floors and on walls for robots to locate themselves. GPS can be used for coarse grained location. The use of patterns to control navigation and identify target locations is an intriguing alternative, perhaps more natural and closer to how humans navigate.

Other issues. In both cases there is a common language across CPEs (DNA/proteins or knowledge representation) and one program (DNA vs logical theory or workflow) from which multiple roles emerge according to local state and capabilities. Programmed cell death can be compared to time to live for a knowledge item as a means of removing stale information. Both systems have multiple modes of propagating information: peer-to-peer (cell-cell binding), broadcast (secretion), and courier (mobility).

NCPS uses a partial order on knowledge as a mechanism for controlled forgetting or over-riding and knowledge is uniformly shared across all CPEs. In the immune system, received signals are processed and new signals generated. Thus "knowledge" is consumed with no need for replacement. There is no attempt to form a global picture. Each entity needs and only makes use of locally available information. An interesting question is whether/how specific classes of NCPS can be designed to achieve such locality in information needs.

6 Conclusion

We have presented highlights of the human immune system from a computer science, distributed systems point of view, summarized the key features and design principles and compared this to the notion of fractionated cyber-physical systems (FCPS). As discussed in section 5 there are many similarities. At the qualitative level we see two key differences: the use of pattern matching and the safety and security mechanisms of the immune system.

The immune systems is viewed and modeled primarily as a defense system, although immune system components appear to have roles in the functioning of other biological systems. Although FCPSs are not necessarily defense systems, the distributed and open nature requires that defense mechanisms be built into the supporting infrastructure to be used as appropriate. Thus we should think about the immune

system features and principles in term of more general notions of threat or fault and goals or objectives and how/whether the security/safety mechanisms work at an abstract level.

One can think of pattern matching as analogous to cryptographic mechanisms such as decryption and signature checking. There is also a flavor of role or attribute based access control, since cells playing different roles express different receptors (attributes) and a cell can only receive a signal (read a message) if it expresses the corresponding receptor. Perhaps some form of attribute based encryption could be used to support flexible security policies in the NCPS framework.

An interesting topic for investigation is whether there are cyber-physical analogues to the ability of cells to express unique patterns in a relatively unforgeable manner that could be used as the basis for building safety/security mechanisms for FCPSs. Finger prints and DNA identify individuals, but we really want to determine trustworthiness of classes of CPEs and to reliably identify threats or obstacles.

We leave the reader with a grand challenge: *What is the mathematics of the immune system control?* This is a fascinating phenomenon. The answer could lead to new ways to design and manage FCPSs. Such a mathematical model should explain how important features of the dynamic behavior can be derived from locally determined behavior. It must account not only for individual response to locally available information but also how information propagates. It must also account for the openness of such systems and the uncertainty. Factors include the safety and security mechanisms as well as well as the signaling patterns, signaling and reproduction/reinforcement rates, and the various positive and negative feedback loops sketched at the end of section 2. There are many trade offs, effects to balance and often a need for rapid response and adaptation.

- What is the trade space for designs?
- How can regions of undesirable behavior be predicted?
- How can regions of desirable behavior be ensured?

References

- G. Agha (1986): Actors: A Model of Concurrent Computation in Distributed Systems. MIT Press, Cambridge, MA.
- [2] G. Agha, I. A. Mason, S. F. Smith & C. L. Talcott (1997): A Foundation for Actor Computation. Journal of Functional Programming 7, pp. 1–72, doi:10.1017/S095679689700261X.
- [3] Henry G. Baker & Carl Hewitt (1977): Laws for Communicating Parallel Processes. In: IFIP Congress, IFIP, pp. 987–992.
- [4] Manuel Clavel, Francisco Durán, Steven Eker, Patrick Lincoln, Narciso Martí-Oliet, José Meseguer & Carolyn Talcott (2007): *All About Maude: A High-Performance Logical Framework*. Springer.
- [5] Minyoung Kim, Mark-Oliver Stehr & Carolyn Talcott (2013): A Distributed Logic for Networked Cyber-Physical Systems. Science of Computer Programming, doi:10.1016/j.scico.2013.01.011.
- [6] Patrick. D. Lincoln & Carolyn. Talcott (2010): *Symbolic Systems Biology and Pathway Logic*. In Sriram Iyengar, editor: *Symbolic Systems Biology*, Jones and Bartlett.
- [7] Murphy, Travers & Walport (2008): Janeway's Immunobiology, 7th edition. Garland Science.
- [8] Lauren Sompayrac (2008): How the Immune System Works, 3rd edition. Blackwell Publishing.
- [9] Mark-Oliver Stehr, Minyoung Kim & Carolyn L. Talcott (2010): Toward Distributed Declarative Control of Networked Cyber-Physical Systems. In: Ubiquitous Intelligence and Computing - 7th International Conference, UIC 2010, Xi'an, China, October 26-29, 2010. Proceedings, LNCS 6406, Springer, pp. 397–413, doi:10.1007/978-3-642-16355-5_32.

- [10] Mark-Oliver Stehr, Carolyn Talcott, John Rushby, Pat Lincoln, Minyoung Kim, Steven Cheung & Andy Poggio (2011): Fractionated Software for Networked Cyber-Physical Systems: Research Directions and Long-Term Vision. In G. Agha, O. Danvy & J. Meseguer, editors: Formal Modeling: Actors, Open Systems, Biological Systems, LNCS 7000, pp. 110–143, doi:10.1007/978-3-642-24933-4_7.
- [11] Carolyn Talcott (2008): Pathway Logic. In Marco Bernardo, Pierpaolo Degano & Gianluigi Zavattaro, editors: Formal Methods for Computational Systems Biology, LNCS 5016, Springer, pp. 21–53, doi:10.1007/978-3-540-68894-5_2. 8th International School on Formal Methods for the Design of Computer, Communication, and Software Systems.