File Management Tanenbaum, Chapter 4

> COMP3231 Operating Systems

Kevin Elphinstone

1



#### Outline

- •Files and directories from the programmer (and user) perspective
- •Files and directories internals the operating system perspective



Early batch processing systems


–No OS

- -I/O from/to punch cards
- -Tapes and drums for external storage, but no FS

-Rudimentary library support for reading/writing tapes and drums

IBM 709 [1958]





- •The first file systems were singlelevel (everything in one directory)
- •Files were stored in contiguous chunks
- –Maximal file size must be known in advance
- •Now you can edit a program and save it in a named file on the tape!



PDP-8 with DECTape [1965]



#### Time-sharing OSs

-Required full-fledged file systems

#### •MULTICS

–Multilevel directory structure (keep files that belong to different users separately)

-Access control lists

-Symbolic links

Honeywell 6180 running MULTICS [1976]





#### •UNIX

–Based on ideas from MULTICS

–Simpler access control model

-Everything is a file!

PDP-7





#### Overview of the FS abstraction

User's view	Under the hood
Uniform namespace	Heterogeneous collection of storage devices
Hierarchical structure	Flat address space (block numbers)
Arbitrarily-sized files	Fixed-size blocks
Symbolic file names	Numeric block addresses
Contiguous address space inside a file	Fragmentation
Access control	No access control
<ul> <li>Tools for</li> <li>Formatting</li> <li>Defragmentation</li> <li>Backup</li> <li>Consistency checking</li> </ul>	

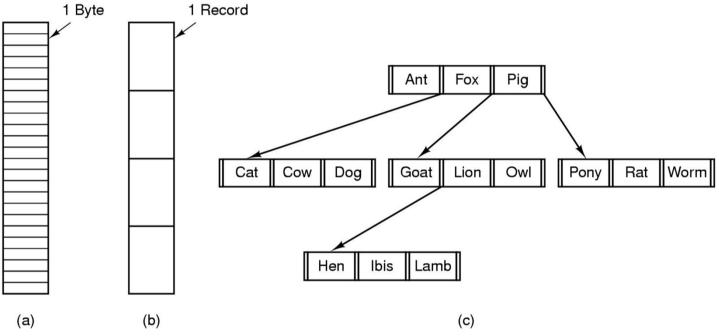


#### File Names

- File system must provide a convenient naming scheme
  - Textual Names
  - May have restrictions
    - Only certain characters
      - E.g. no '/' characters
    - Limited length
    - Only certain format
      - E.g DOS, 8 + 3
  - Case (in)sensitive
  - Names may obey conventions (.c files or C files)
    - Interpreted by tools (UNIX)
    - Interpreted by operating system (Windows)



#### File Structure Abstractions



- •Three kinds of files
- -byte sequence
- -record sequence
- -key-based, tree structured
- •e.g. IBM's indexed sequential access method (ISAM)

THE UNIVERSITY OF NEW SOUTH WALES

#### File Structure Abstractions

#### Stream of Bytes

- OS considers a file to be unstructured
- Simplifies file management for the OS
- Applications can impose their own structure
- Used by UNIX, Windows, most modern OSes

#### Records

- Collection of bytes treated as a unit
- Example: employee record
- Operations at the level of records (read\_rec, write\_rec)
- File is a collection of similar records
- OS can optimise operations on records



#### File Structure Abstractions

- •Tree of Records
- -Records of variable length
- -Each has an associated key
- -Record retrieval based on key
- -Used on some data processing systems (mainframes)
- Mostly incorporated into modern databases



# File Types

- •Regular files
- •Directories
- •Device Files
  - -May be divided into
    - •Character Devices stream of bytes
    - •Block Devices
- •Some systems distinguish between regular file types
  - -ASCII text files, binary files



# File Access Types

- Sequential access
  - -read all bytes/records from the beginning
  - -cannot jump around, could rewind or back up
  - -convenient when medium was magnetic tape
- •Random access
  - -bytes/records read in any order
  - -essential for data base systems
  - -read can be ...
    - •move file pointer (seek), then read or
      - -lseek(location,...);read(...)
    - •each read specifies the file pointer
      - -read(location,...)



#### **File Attributes**

Attribute	Meaning
Protection	Who can access the file and in what way
Password	Password needed to access the file
Creator	ID of the person who created the file
Owner	Current owner
Read-only flag	0 for read/write; 1 for read only
Hidden flag	0 for normal; 1 for do not display in listings
System flag	0 for normal files; 1 for system file
Archive flag	0 for has been backed up; 1 for needs to be backed up
ASCII/binary flag	0 for ASCII file; 1 for binary file
Random access flag	0 for sequential access only; 1 for random access
Temporary flag	0 for normal; 1 for delete file on process exit
Lock flags	0 for unlocked; nonzero for locked
Record length	Number of bytes in a record
Key position	Offset of the key within each record
Key length	Number of bytes in the key field
Creation time	Date and time the file was created
Time of last access	Date and time the file was last accessed
Time of last change	Date and time the file has last changed
Current size	Number of bytes in the file
Maximum size	Number of bytes the file may grow to



### **Typical File Operations**

- . Create
- Delete
- . Open
- Close
- . Read
- . Write

.Append

.Seek

.Get attributes

Set Attributes

.Rename



# An Example Program Using File System Calls (1/2)

/\* File copy program. Error checking and reporting is minimal. \*/

#include <sys/types.h>
#include <fcntl.h>
#include <stdlib.h>
#include <unistd.h>

int main(int argc, char \*argv[]);

#define BUF\_SIZE 4096
#define OUTPUT\_MODE 0700

int main(int argc, char \*argv[])

int in\_fd, out\_fd, rd\_count, wt\_count; char buffer[BUF\_SIZE];

if (argc != 3) exit(1);

/\* include necessary header files \*/

/\* ANSI prototype \*/

/\* use a buffer size of 4096 bytes \*/
/\* protection bits for output file \*/

THE UNIVERSITY OF NEW SOUTH WALES

ł

/\* syntax error if argc is not 3 \*/

# An Example Program Using File System Calls (2/2)

```
/* Open the input file and create the output file */
in_fd = open(argv[1], O_RDONLY); /* open the source file */
if (in_fd < 0) exit(2); /* if it cannot be opened, exit */
out_fd = creat(argv[2], OUTPUT_MODE); /* create the destination file */
if (out_fd < 0) exit(3); /* if it cannot be created, exit */
/* Copy loop */
while (TRUE) {
    red_count__read(in_fd_buffer_DLE__OIZE); /* read a black of date */
</pre>
```

THE UNIVERSITY OF

NEW SOUTH WALES



#### File Organisation and Access Programmer's Perspective

•Given an operating system supporting unstructured files that are a *stream-of-bytes*,

how can one organise the contents of the files?



#### File Organisation and Access Programmer's Perspective

•Possible access patterns:

- -Read the whole file
- -Read individual blocks or records from a file
- -Read blocks or records preceding or following the current one
- -Retrieve a set of records
- -Write a whole file sequentially
- -Insert/delete/update records in a file
- -Update blocks in a file

Programmers are free to structure the file to suit the application.



#### Criteria for File Organization

Things to consider when designing file layout

•Rapid access

-Needed when accessing a single record

-Not needed for batch mode

•read from start to finish

•Ease of update

-File on CD-ROM will not be updated, so this is not a concern

Economy of storage

-Should be minimum redundancy in the data

-Redundancy can be used to speed access such as an index

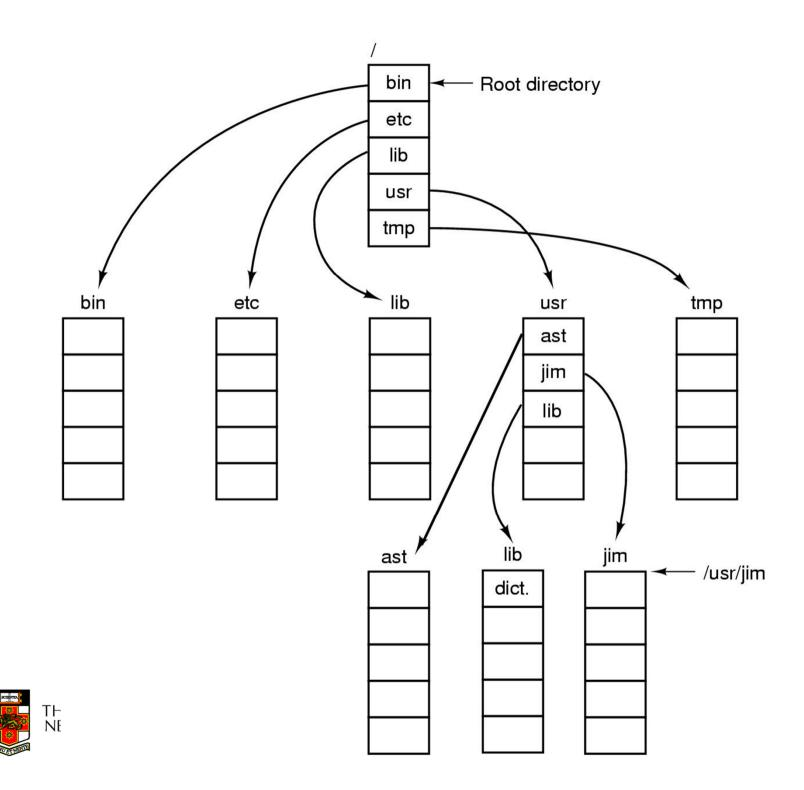


#### **File Directories**

•Provide mapping between file names and the files themselves

- Contain information about files
  - -Attributes
  - -Location
  - -Ownership
- •Directory itself is a file owned by the operating system





### Hierarchical (Tree-Structured) Directory

•Files can be located by following a path from the root, or master, directory down various branches

-This is the *absolute* pathname for the file

•Can have several files with the same file name as long as they have unique path names



#### Current Working Directory

- •Always specifying the absolute pathname for a file is tedious!
- •Introduce the idea of a *working directory*

-Files are referenced relative to the working directory

•Example: cwd = /home/kevine .profile = /home/kevine/.profile



# Relative and Absolute Pathnames

•Absolute pathname

-A path specified from the root of the file system to the file

•A Relative pathname

-A pathname specified from the cwd

•Note: '.' (dot) and '..' (dotdot) refer to current and parent directory

Example: cwd = /home/kevine

- ../../etc/passwd
- /etc/passwd
- ../kevine/../././etc/passwd

Are all the same file



# **Typical Directory Operations**

- Create
  Delete
  Opendir
  Closedir
- Readdir
- Rename
- Link
- Unlink



# Nice properties of UNIX naming

•Simple, regular format

-Names referring to different servers, objects, etc., have the same syntax.

•Regular tools can be used where specialised tools would be otherwise be needed.

Location independent

–Objects can be distributed or migrated, and continue with the same names.

Where is /home/kevine/.profile?

You only need to know the name!



# An example of a bad naming convention

#### •From, Rob Pike and Peter Weinberger, "The Hideous Name", Bell Labs TR

UCBVAX::SYS\$DISK:[ROB.BIN]CAT\_V.EXE;13



# File Sharing

- In multiuser system, allow files to be shared among users
- •Two issues
  - -Access rights
  - -Management of simultaneous access



#### •None

-User may not know of the existence of the file

–User is not allowed to read the directory that includes the file

#### Knowledge

–User can only determine that the file exists and who its owner is



Execution

-The user can load and execute a program but cannot copy it

Reading

-The user can read the file for any purpose, including copying and execution

Appending

-The user can add data to the file but cannot modify or delete any of the file's contents



Updating

-The user can modify, deleted, and add to the file's data. This includes creating the file, rewriting it, and removing all or part of the data

•Changing protection

–User can change access rights granted to other users

Deletion

-User can delete the file



•Owners

- -Has all rights previously listed
- –May grant rights to others using the following classes of users
  - •Specific user
  - •User groups
  - •All for public files



#### Case Study: UNIX Access Permissions

drwxr-x	3 kevine	kevine	4096	Oct	14	08:13	
drwxr-x	3 kevine	kevine	4096	Oct	14	08:14	• •
drwxr-x	2 kevine	kevine	4096	Oct	14	08:12	backup
-rw-r	1 kevine	kevine	141133	Oct	14	08:13	eniac3.jpg
-rw-r	1 kevine	kevine	1580544	Oct	14	08:13	wk11.ppt

- •First letter: file type
  - **d** for directories

+ + + = 1 1704

- for regular files
- Three user categories



#### **UNIX Access Permissions**

other

		osprje	100			
total 1704						
drwxr-x	3 kevine	kevine	4096	Oct 14	08:13	
drwxr-x	3 kevine	kevine	4096	Oct 14	08:14	•••
drwxr-x	2 kevine	kevine	4096	Oct 14	08:12	backup
-rw-r	1 kevine	kevine	141133	Oct 14	08:13	eniac3.jpg
-rw-1	1 kevine	kevine	1580544	Oct 14	08:13	wk11.ppt

•Three access rights per category *r*ead, *w*rite, and execute drwxrwxrwx

group

user



#### **UNIX Access Permissions**

#### total 1704 3 kevine kevine 4096 Oct 14 08:13 . drwxr-x---3 kevine kevine 4096 Oct 14 08:14 ... drwxr-x--drwxr7x 2 kevine kevine 4096 Oct 14 08:12 backup 1 kevine kevine 141133 Oct 14 08:13 eniac3.jpg 1 kevine kevine 1580544 Oct 14 08:13 wk11.ppt -rw-r----

- •Execute permission for directory?
- -Permission to access files in the directory
- •To list a directory requires read permissions
- •What about drwxr-x-x?



#### **UNIX Access Permissions**

•Shortcoming

-The three user categories are rather coarse

•Problematic example

-Joe owns file foo.bar

-Joe wishes to keep his file private

•Inaccessible to the general public

- -Joe wishes to give Bill read and write access
- -Joe wishes to give Peter read-only access

-How????????



#### Simultaneous Access

 Most OSes provide mechanisms for users to manage concurrent access to files

-Example: flock(), lockf(), system calls

•Typically

-User may lock entire file when it is to be updated

-User may lock the individual records (i.e. ranges) during the update

Mutual exclusion and deadlock are issues for shared access

