


COMP1521 24T3 Lec01

MIPS:

An Introduction

2024
Adapted from Hammond
Pearce & Abiram's slides



MIPS



What is a computer?

A machine that "computes"

A machine that executes a program

How do we make a machine that executes a program?

What is a program? How do they execute?

In COMP1[59]11:

- We run a compiler (dcc?)
- ./hello
- profit ??

What's going on here? What's even in hello?

So what is a "program"??

A program is a set of instructions and data

For example:

So how do we execute the program?

- The program is a set of instructions and data... somewhere
 - Maybe a "hard disk"
 - Long-term, non-volatile

- We load the program into "memory" RAM!
 - RAM is like a massive 1D array which we divide into sections
 - It has addresses, which are like indexes into that array
 - RAM is volatile

Disks and RAM







And then... the CPU "runs" the program!

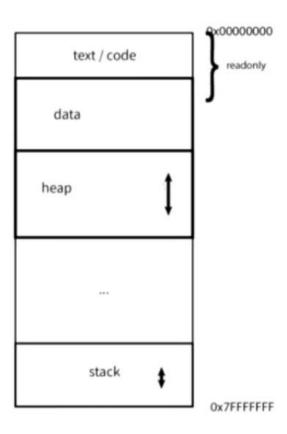




Programs and Program Memory

- A program contains information on how to set up memory
 - What instructions need to be followed?
 - What data do we need to load into the memory?
 - Variables?
 - Globals and locals
- Then, during operation, we might request more memory
 - malloc
 - So greedy
- Where do we put all these things?

A program's memory map



How does the CPU know what to do?

- There are a finite number of possible instructions
 - We assemble programs by combining the instructions in sequences

- E.g if we have just "x = a + b" how do we get "y = a + b + c"?
 - \circ temp = a + b
 - \circ y = temp + c

- The CPU is built to execute all the possible instructions
- i.e. the CPU implements an "Instruction Set Architecture"

Some ISAs

MIPS, ARM, x86, Itanium, x86_64, Power, AVR, PIC, RISC-V ...



Lots of possible implementations



Lots of possible uses/users



E.g. games consoles:

Year Console 1995 PS1		Architecture	Chip	MHz 	
		MIPS	R3000A		
1996	N64	MIPS	R4200	93	
2000	PS2	MIPS	Emotion Engine	300	
2001	xbox	x86	Celeron	733	
2001	GameCube	Power	PPC750	486	
2006	xbox360	Power	Xenon (3 cores)	3200	
2006	PS3	Power	Cell BE (9 cores)	3200	
2006	Wii	Power	PPC Broadway	730	
2013	PS4	x86	AMD Jaguar (8 cores)	1800	
2013	xbone	x86	AMD Jaguar (8 cores)	2000	
2017	Switch	ARM NVidia TX1		1000	
2020	PS5	x86	AMD Zen 2 (8 cores)	3500	
2020	xboxs	x86	x86 AMD Zen 2 (8 cores)		
2022	steam deck	x86	AMD Zen 2 (4 cores)	3500	

What can instructions do?

- Load/store: Got data? Need to load it! Need to store it!
- Computations: eg. add, subtract, multiply, divide, bitwise
- **Branch**: jump to execute different instructions
 - Can't have logic (eg. if statements) if our program continues linearly
- System calls: phone-a-friend
- Coprocessor: Do hard, special things needing special hardware
 - E.g. floating point math

Do we write the instructions directly?

- Not often...
 - But sometimes we do!
 - (Someone has to!)
- Instead, we tend to write in a higher-level compiled language
 - C, C++, D, Go, Zig, Rust, Java, Swift, and many more...
- A compiler will input programs in these languages and output the corresponding assembly instructions

Assembly

Instructions are really just 0s and 1s

- Would be a pain to read/write literal instructions
- Instead, we use assembly language to form a human-readable representation of each instruction
 - Each instruction we write in assembly language typically represents a single CPU instruction
 - An assembler translates this to binary CPU instructions


So, to recap: how do we make a program?

- We have a program in some language (e.g. C)
- We have a processor that runs some ISA (e.g. MIPS)
- We compile the program into assembly (and a binary)
- The binary is stored to a file

Then...

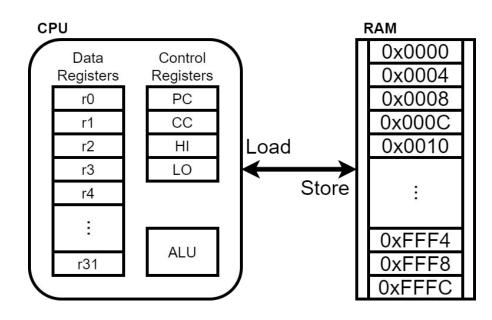
- The program is loaded into memory
- The CPU is pointed at the memory
- And we are off!

More about CPUs



What's in there?

- a set of data registers
- a set of control registers
- a control unit
- an arithmetic-logic unit
- a floating-point unit
- caches
- connection to Memory/RAM



A day in the life of a CPU - as C code

```
int program_counter = START_ADDRESS;
while (1) {
                                                          It's more
    // Fetch an instruction from memory
    int instruction = memory[program_counter];
                                                         than it sounds
    // Move to the next instruction
                                                            I Swear
    program_counter++;
    // Execute the next instruction
    execute(instruction, &program_counter);
                       // ^ note: some instructions may
                       // modify the program counter
```

So... writing instructions ourselves?

In this course we write assembly ourselves instead of compiling.

But why would anyone do that?

- To <u>optimise</u> code for performance
 - Less instructions = faster to execute = saving picoseconds!
- To write for <u>edge cases</u> not supported by compilers
 - o eg. writing code to interact directly with a device (i.e. drivers)
- To <u>learn</u> how a compiled program executes
 - Primary reason in this course
 - Can be helpful when debugging
 - Also handy to identify security vulnerabilities and exploit binaries
- And sometimes, someone has to!
 - E.g. who's going to make your compiler in the first place?

So why "MIPS"?

- Once used from game consoles to supercomputers
 - Still used in routers and TVs
- Considerable learning resources available
- Inspired many other ISAs
 - If you know MIPS, you can easily branch to ARM, RISC-V, and others
- All ISAs have tradeoffs
 - Some focus on performance and special features
- MIPS is "simple" yet powerful good foundation for knowledge


More about MIPS

MIPS R2000




MIPS R3000


MIPS R4000



MIPS R5000



MIPS R10000



Year	1985	1988	1992	1996	1995	1998
MIPS ISA	MIPS I (32-bit)	MIPS I (32-bit)	MIPS III (64-bit)	MIPS IV (64-bit)	MIPS IV (64-bit)	MIPS IV (64-bit)
Transistor count	110k	110k	2.3 – 4.6m	3.7m	6.8m	7.15m
Process node	2 µm	1.2 µm	0.35 μm	0.32 μm	0.35 μm	0.25 µm
Die size	80 mm²	40 mm²	84 – 100 mm²	84 mm²	350 mm ²	229 mm ²
Speed	12 – 33 MHz	20 – 40 MHz	50 - 250 MHz	150 – 266 MHz	180 – 360 MHz	270 – 400 MHz
Flagship devices	DECstation 2100 and 3100 workstations	Sony PlayStation game console SGI IRIS and Indigo workstations	Nintendo N64 game console Carrera Computers and DeskStation Technology PCs (Windows NT)	SGI O2 and Indy workstations Cobalt Qube servers	SGI Indigo2 and Octane workstations SGI Onyx and Onyx2 supercomputers NEC Cenju-4 supercomputers	SGI Octane 2, Onyx 2, and Origin workstations
		NASA New Horizons space probe	SGI Onyx, Indigo, Indigo2, and Indy workstations	HP LJ4000 laser printers	Siemens Nixdorf servers	

What do MIPS instructions look like?

- 32 bits long
- Specify:
 - An operation
 - (The thing to do)
 - 0 or more operands
 - (The thing to do it over)

R1 R₂ R3 R4 **OPCODE** OPCODE R-type H6 bits H5 bits H5 bits H5 bits H5 bits H6 bits H **Memory Address** R1 R2 **OPCODE** I-type **Constant Value** H6 bits H5 bits H5 bits HF -16 bits **Memory Address** R1 **OPCODE** J-type **Constant Value** H6 bits H F5 bits H F 21 bits

For example:

001000010000100100000000000001100

addi \$t1, \$t0, 12

"But I don't have a MIPS CPU!"

- True (probably).
- We can't run our MIPS instructions directly on x86_64/ARM.
- But, we can emulate them using mipsy
- recreates the behaviour of a real MIPS CPU
 - written by Zac* (past course admin, now graduated/lecturing COMP6991)
 - o can download on your own machine: https://github.com/insou22/mipsy/
 - o comes with a **command-line interface** to run in your terminal
- mipsy_web runs entirely in your browser
 - by Shrey*, on course website: https://cgi.cse.unsw.edu.au/~cs1521/mipsy
- vscode extension
 - written by Xavier 🮉 can download the 'mipsy editor features' extension

^{*} some contributions from Josh Harcombe, Dylan Brotherston and Abiram

Can we write some MIPS?

SoonTM

All about registers

- Most CPU architectures perform operations over registers
- They are part of the processor itself, not the memory
- Speed advantages:
 - Memory is fast, but not as fast as the CPU
 - Caches store some memory for faster access
 - Usually not as fast as registers!
- Simplifies processor design considerably

All about registers

- MIPS specifies 32 general-purpose registers
 - 32-bits each, same size as a typical C integer coincidence?
 - Floating point registers (not used in COMP1521)
 - Hi/Lo special registers for multiply and divide (not important in this course)
 - Program counter
 - Keeps track of which instruction to fetch and execute next
 - Modified by branch and jump instructions

Registers

Almost all of our computations happen between registers!

Want to multiply 2 and 3 and store the result

Load 2 and 3 into registers:

```
li $t0, 2
li $t1, 3
```

And store the result:

```
mul $t2, $t0, $t1
```

More about registers

Registers are denoted by a \$ and can be referred to using a number (\$0...\$31) or by symbolic names (\$zero...\$ra)

\$zero (\$0) is special!

- Always has the value 0 -> attempts to change it have no effect
 \$ra (\$31) is also special!
 - Directly affected by two instructions we use in Week 3

More about registers

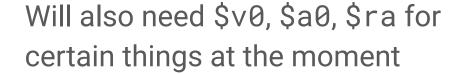
Can use the other 30 registers however we want, technically, but: There are conventions to prevent utter chaos and madness

(Discussed more in next week's tutorials and Week 3 lectures)

Number	Names	Conventional Usage	
0	zero	Constant 0	
1	at	Reserved for assembler	
2,3	v0,v1	Expression evaluation and results of a function	
47	a0a3	Arguments 1-4	
816	t0t7	Temporary (not preserved across function calls)	
1623	s0s7	Saved temporary (preserved across function calls)	
24,25	t8,t9	Temporary (not preserved across function calls)	
26,27	k0,k1	Reserved for Kernel use	
28	gp	Global Pointer	
29	sp	Stack Pointer	
30	fp	Frame Pointer	
31	ra	Return Address (used by function call instructions)	

More about registers

Convention says \$t0 to \$t9 can be used however you want



Should not need to use any other registers (yet)

We will cover the other registers when we talk about functions in Week 3



Now let's make something

Our programs are useless

System calls

- We mentioned these earlier
- System call ==
 - Hi system friend
 - Can you do this thing for me
 - Thanks
- What sort of things?

What can instructions do?

- Load/store: Got data? Need to load it! Need to store it!
- Computations: eg. add, subtract, multiply, divide, bitwise
- Branch: jump to execute different instructions
 - o Can't have logic (eg. if statements) if our program continues linearly
- System calls: phone-a-friend
- Coprocessor: Do hard, special things needing special hardware
 - o E.g. floating point math

Hammond Pearce

System calls

- None of the instructions we have access to can interact with the outside world (eg. printing, scanning)
- Instead, we request the operating system to perform these tasks for us - this process is called a system call
- The operating system can access privileged instructions on the CPU (eg. communicating to other devices)
- mipsy simulates a very basic operating system
- Will explore real system calls in the second half of the course

Common mipsy syscalls

Service \$v0		Arguments	Returns
<pre>printf("%d")</pre>	1	int in \$a0	
fputs	4	string in \$a0	
scanf("%d") 5		none	int in \$v0
fgets	8	line in \$a0, length in \$a1	
exit(0)	10	none	
<pre>printf("%c")</pre>	11	char in \$a0	
scanf("%c") 12 none		none	char in \$v0

We don't use syscalls 8 and 12 much in COMP1521

Most input will be integers



Service	\$v0	Arguments	Returns
printf("%f")	2	float in \$f12	
<pre>printf("%lf")</pre>	3	double in \$f12	
scanf("%f")	6	none	float in \$f0
scanf("%lf")	7	none	double in \$f0
sbrk(nbytes)	9	nbytes in \$a0	address in \$v0
open(filename, flags, mode)	13	filename in \$a0, flags in \$a1, mode \$a2	fd in \$v0
read(fd, buffer, length)	14	fd in \$a0, buffer in \$a1, length in \$a2	number of bytes read in \$v0
write(fd, buffer, length)	15	fd in \$a0, buffer in \$a1, length in \$a2	number of written in \$v0
close(fd)	16	fd in \$a0	THE STATE OF THE PARTY OF THE P
exit(status)	17	status in \$a0	

Probably only used for challenge exercises in COMP1521

The system call workflow

- We specify which system call we want in \$v0
 - o eg. print_int is syscall 1:

```
li $v0, 1
```

We specify arguments (if any)

```
li $a0, 42
```

- We transfer execution to the operating system
 - The OS will fulfil our request if it looks sane syscall
- Some syscalls may return a value check syscall table

MIPS and mipsy documentation

Literally your best friend (it'll even be there for you in the exam 🥺)



COMP1521 - 23T2 Outline Timetable Forum

MIPS Instruction Set

An overview of the instruction set of the MIPS32 architecture as implemented by the mipsy and SPIM emulators. Adapted from reference documents from the University of Stuttgart and Drexel University, from material in the appendix of Patterson and Hennessey's Computer Organization and Design, and from the MIPS32 (r5.04) Instruction Set reference.

- Registers
- Memory
- Syntax
- Instructions
 - CPU Arithmetic Instructions
 - CPU Logical Instructions
 - o CPU Shift Instructions
 - CPU Load, Store, and Memory Control Instructions
 - CPU Move Instructions
 - CPU Branch and Jump Instructions

Now we can say hello world