Linked Lists Part 2

What we did:

- Concept Intro
- Insert at head
- Linked list traversal
- Insert at tail

What we'll do today:

- Inserting anywhere in LL
- In the middle
- With only one item in a list
- Removing from LL

Recap

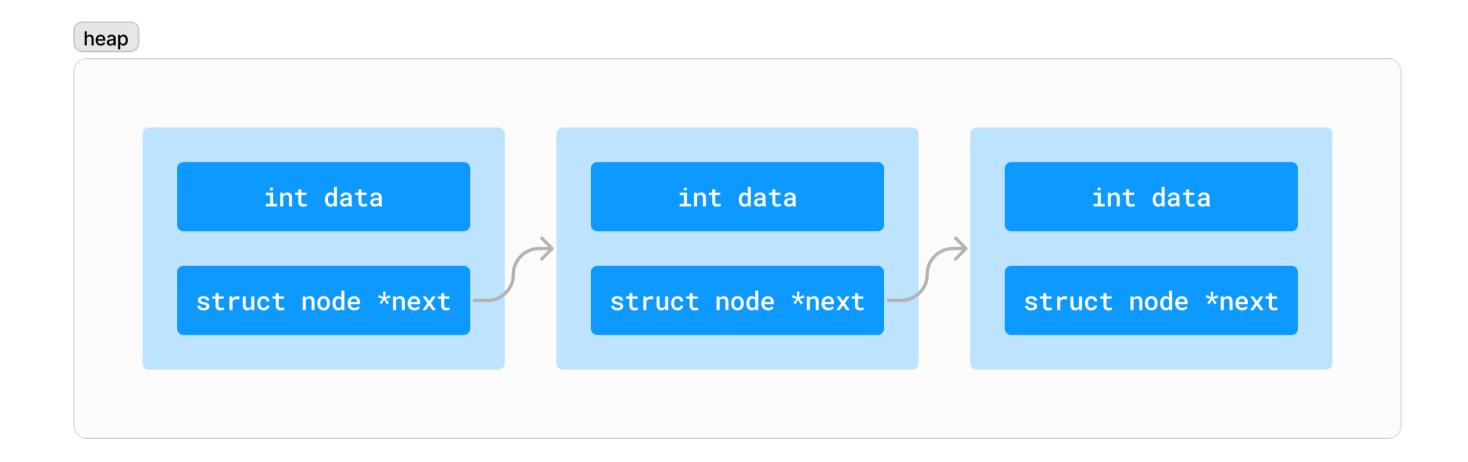
A linked list is a chain of nodes

- A node is a struct, usually allocated on the heap
- It contains a payload (some data), and a pointer to another node

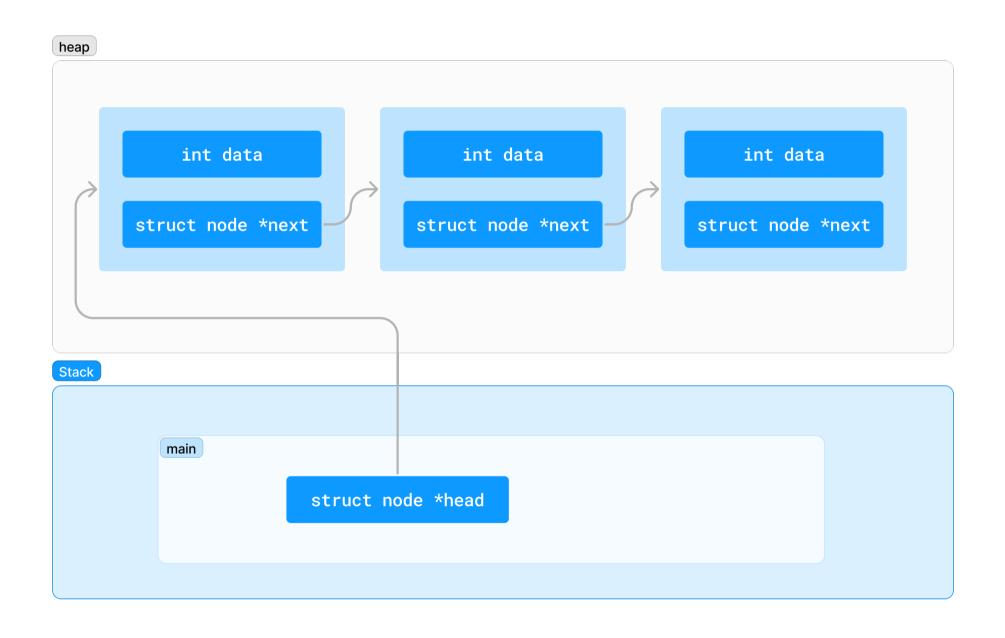
A node declaration in C

```
struct node {
   int data;
   struct node *next;
};
```

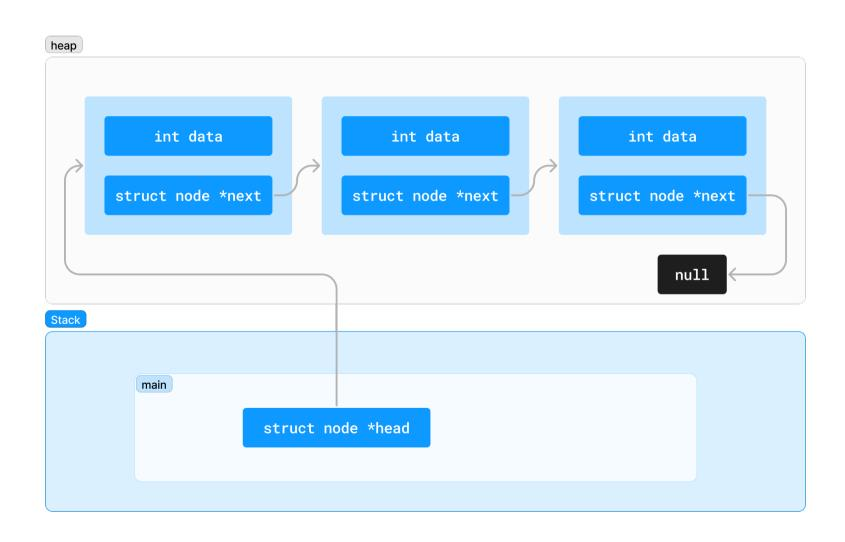
Visualisation of linked list



Need a reference to the linked list



How do we know we're at the end of the lined list?



To create a linked list, we:

- Define a struct for a node
- A pointer to keep track of where the start of the list
- A way to create a node and then connect it into our list

Demo?

Today's goals:

- insert_at_index
- delete_node_at_index
- remove_tail
- size_of_linked_list

Inserting in the middle of a linked list

- 1. Discuss
- 2. Whiteboard
- 3. Implement

Deleting in the middle of a linked list

- 1. Discuss
- 2. Whiteboard
- 3. Implement

Feedback

https://forms.office.com/r/K3PjvWebtD

