COMP1511 Week 2 Lecture 1 Control Flow

.....

.....

.....

.....

.....

.....

.....

.....

.....

.....

.....

.....

.....

.....

.....

.....

.....

.....

Quick notices

- Help sessions starting early! Keep an eye on course page
- Keep the feedback coming!

Feedback overview

- We like the lecture format, quality and in-person lectures
- We, on average, seem to like the pace
- We would like to see the slides up earlier
- Less typos!



.....

printf()

- Outputs text to terminal

.....

.....

.....

.....

.....

.....

.....

.....

.....

.....

.....

.....

.....

.....

.....

.....

.....

- stands for print formatted
- Need to import #include <stdio.h> to use

What will this print out?

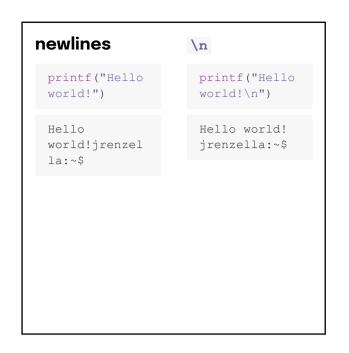
int course_code = 1511;
printf("Welcome to
COMP%d\n", course code);

printf Usage with variables

```
int course_code = 1511;
printf("Welcome to
COMP%d\n", course code);
```

prints:

```
Welcome to COMP1511 jrenzella:~$
```



.....

.....

.....

.....

.....

.....

.....

.....

.....

.....

.....

.....

.....

.....

.....



- reads text from terminal (input)
- stands for scan formatted
- Need to import #include <stdio.h> to use

scanf usage

```
int age;
printf("Enter your age: ");
scanf("%d", &age);
```

^ reads an integer from the terminal and stores it in age.

- %d tells scanf to look for a decimal integer.
- We need to use before the variable, more on that in a few weeks...



 •	•••	 •	 	• •	•	 	•		•••	 •••	•••	•••	•	 •	 		•••	 	 	•••		 	•••	• •	 •••	•••	 •••			
	•••	 •	 		•	 		•••		 	 	•••	•	 •	 		•••		 	•••	 	 			 		 			
																												•••	•••	
 •	•••	 •	 	• •	•	 	•		•••	•••	•••	•••	•	 •	 		•••	 	 	•••		 	•••	• •	 	•••	•••			
			 			 				 		•••		 •	 			 	 			 			 		 			

.....

.....

.....

.....

.....

.....

.....

.....

.....

.....

Control Flow

- Sometimes we need to make decisions in our programs
- We can make our programs branch between sets of instructions
- To do this, we use the if statement.

Enter the if statement

if

 Determines the result of a boolean (true/false) question

.....

.....

.....

.....

.....

.....

.....

.....

.....

.....

.....

.....

.....

.....

- if true, do something
- eg: if an int x is even, do something...

Understanding true and false in C

true and false are integers in C

- true -> 1
- false -> 0
- later versions of C added
 true and false as
 synonyms (need to #include
 <stdbool.h> to use these)

if statement syntax

```
if(<condition>) {
    do_something();
    do_something_else();
}
```

- if statement -> requires a condition, executes if true
- <condition> -> something that evaluates to true/false
- { . . . } -> everything inside will
 run if condition is true



```
if(1) {
    printf("The
condition was true!\n");
}
```

.....

.....

.....

.....

.....

.....

.....

.....

.....

.....

.....

.....

.....

.....

.....

.....

.....

.....

- ^ Will this print anything?
- true and false are keywords in C

if statement example 2

```
if(false) {
    printf("The
condition was
false!\n");
}
```

```
^ Will this print anything?
```

if statement example 3

```
int x = 5;
if(x >= 0) {
    printf("x is a
positive number!\n");
}
```

^ Will this print anything?

Wait what is >= ?

.....

.....

.....

.....

.....

.....

.....

.....

.....

.....

.....

.....

.....

.....


.....

Boolean operators

- < less than
- > greater than
- <= less than or equal to
- >= greater than or equal to
- == is equal to
- != not equal to

All evaluate to either true (1) or false (0)

Be careful! == and = are not the same thing!



.....

.....

.....

.....

.....

.....

.....

.....

.....

.....

.....

.....

.....

.....

.....


.....

.....

.....

.....

.....



More control flow

The else statement

 Sometimes we want to run a block of code if the if statement is false!

.....

.....

.....

.....

.....

.....

.....

.....

.....

.....

.....

.....

.....

.....

- the else statement must be associated with an if statement.
- it only runs if the condition evaluates to false

else statement syntax

```
if(<condition>) {
    do_something();
    do_something_else();
} else {
    do_if_false();
}
```

- Notice there is no condition, because one is not needed
- else is optional

else statement example

```
int x = -5;
if(x > 0) {
    printf("x is
positive\n");
} else {
    printf("x is
negative\n");
}
```

chaining if statements We can chain multiple if statements to check for multiple options if(<condition>) { do_something(); do_something_else(); if (<second_condition>) { do_if_second_condition(); }

.....

.....

.....

.....

.....

.....

.....

.....

.....

.....

.....

.....

.....

.....

.....

.....

.....

.....

.....

What if we want to check if two things are true?

Boolean operators

- & & -> and operator
- || -> or operator
- ! -> not operator

putting it all together

.....

.....

.....

.....

.....

.....

.....

.....

.....

.....

.....

.....

.....

.....

.....

.....

.....

.....

.....

.....

.....

```
int age = 15;
int drinking_age = 18;
if(age > 0 && age < 18) {
    // age is valid, but
not legal
} else if (age > 18) {
    // legal age
} else {
    // invalid age!
}
```

Live coding

Repetition Repetition Repetition Repetition

Why do we need to loop?

.....

.....

.....

.....

.....

.....

.....

.....

.....

.....

.....

.....

.....

Programmers are lazy, we don't like repeating ourselves...

We can make computers do that for us!

What are some real world examples?

Enter the while statement

- Repetitive tasks shouldn't require repetitive code
- C starts at main and executes each line in sequence
- We can control that sequence

There are three categories of while loops:

- counting loops
- conditional loops
- sentinel loops

This is the general while loop syntax:

```
while (<expression>) { //while the
expression is true
    //do something over and over
} // when the block ends, jump back to
the the start of the while loop
```

look familiar?

counting loops

 do something n amount of times (counting up to n)

int number of lines = 5;

.....

.....

.....

.....

.....

.....

.....

.....

.....

.....

.....

.....

.....

.....

.....

.....

.....

.....

```
int i = 0;
while (I < number_of_lines)
{
    printf("hey!\n");
    i = i + 1;
}</pre>
```

conditional loops

- do something until the condition is true
- we don't know how many times we will need to loop

Example: loop until number > 100

```
int dumbel_kg = 5;
int max_kg_to_lift = 100;
int amount_lifted = 0;
```


```
while (amount_lifted < 100) {
    printf("Keep lifting jake!\n");
    amount_lifted = amount_lifted +
dumbel_kg;
}</pre>
```

sentinel loops

- similar to conditional loops
- we manually **flag** when we want to stop looping using the sentinel variable

Example: loop until number > 100

```
int dumbel_kg = 5;
int max_kg_to_lift = 100;
int amount_lifted = 0;
int finished_lifting = 0;
while (!finished_lifting) {
    printf("Keep lifting jake!\n");
    amount_lifted = amount_lifted + dumbel_kg;
    if (amount_lifted > 100) {
        finished_lifting = 1;
    }
}
```





.....

.....

.....

.....

.....

.....